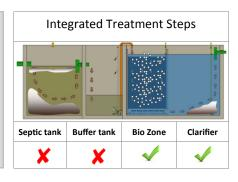
FACT SHEET



Jupiter A.G

Product Description

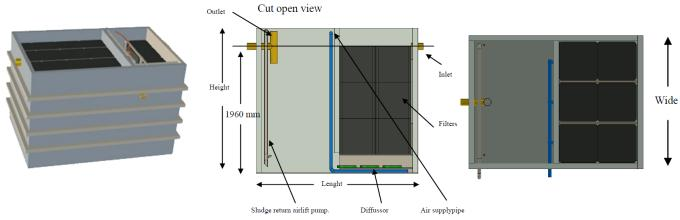
BioKube's Jupiter Above Ground (A.G) systems are STP plants commonly used for treating waste water from hotels, resorts & smaller villages with daily inlet values of up to 250 m³. The systems are installed above ground after a septic tank and a buffer tank.





A Jupiter A. G. installed in a Hotel Basement

Dimensions and Pipe Placement



3D view of a Jupiter A.G. system

Profile view of a Jupiter A.G. system

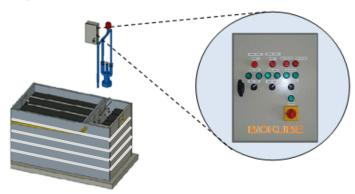
Top view of a Jupiter A.G. system

	Jupiter A.G. 15	Jupiter A.G. 25	Jupiter A.G. 50	Jupiter A.G. 75	Jupiter A.G. 100
Height (mm)	2,215	2,215	2,215	2,215	2,215
Wide (mm)	2,160	2,160	2,160	2,160	2,160
Length (mm)	1,950	2,800	3,300	3,950	5,450
Weight (kg)	600	850	1200	1,950	2,255
Weigth with Water (kg)	8500	12,454	14,871	18,073	24,623
Power consumption (kwh/day)	20	29.7	40.3	60.4	63.7
Diametre Air Pipes (mm)	50	50	50	50	50
Inlet/Oulet Pipe Diametre (mm)	110/110	110/110	110/110	160/160	160/160
Tank Material, outer rank	Polyprobylen	Polyprobylen	Polyprobylen	Polyprobylen	Polyprobylen
Piping Material	PVC	PVC	PVC	PVC	PVC
Oulet & Sludge Return Pipe (mm)	110	110	110	110	110
Waterload (m³/day/unit)	10-40	10-40	18-60	25-80	35-110
No. of electrical Phases Requiered	3	3	3	3	3

FACT SHEET



Jupiter A.G



BioKube Control Unit

All electrical component in the Jupiter A.G. System Unit; e.g. blowers, pumps, UV-units, are integrated and connected to the BioKube Standard Control Box, from where the power is distributed and controlled.

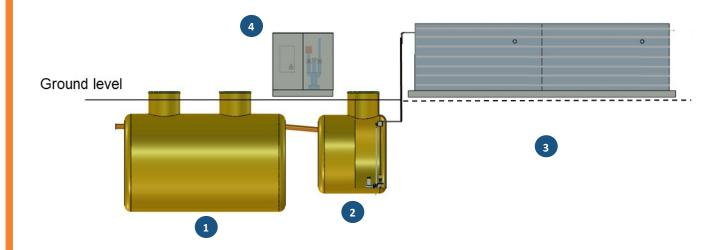
The Control Box is placed in and external weather protected shed (see drawing).

The plant is normally powered with 340 Volt, 3 phase power supply.

Systems for 110V power supply regions can be supplied upon request.

Full Installation Principles

Jupiter A. G. System



BioKube Standard Control Box

Installation Components

The Jupiter A.G. system is typically installed in ground after a septic tank & buffer-tank. The septic tank & buffertank of plastic material should be supplied locally from one of many standard suppliers. Alternatively it can be casted on site in concrete.

Septic Tank



Buffer Tank



Jupiter A. G. Treatment Unit



Shed with Control Box and Blower

A complete system can consist of multiple Jupiter A. G. Units modular installed in either series or parallel.

For more information see the installation manual.